

Waste Bin Solutions

Powered Wheelie Bin Trolley



Our P2GO unit is designed to easily transport 3 x 240L wheelie bins with a max capacity of 400kg. With an ergonomic design and battery throttle control, it can be easily used on ramps up to 5 degrees.

4 Bin Trailer



Zallys M12 Tow Device can be used with a 4 bin trailer. It has the ability to move 240L or 120L wheelie bins. The platform ramp can be spring assisted or lifted with a gas strut.

6 Bin Trailer



Our six bin trailer holds a capacity of 750kg and can accommodate 6 x 240L wheelie bins. Platform ramps or easy loading platforms are available on all our models.

Custom Solutions





With our customer solutions the possibilities are endless, we pride ourselves on special builds for specific applications. Contact us today!

All designed and made in Australia by innovators since 1976.




03 8378 7700

- www.powered2go.com.au
- ─ sales@warequip.com.au
- 14-16 Williamson Road, Maribyrnong, VIC Australia 3032



Powered2Go is brought to you by Warequip Solutions Pty Ltd





M1 - Cart Mover



Compact, manoeuvrable & light weight tugger

- For loads up to 1000kg
- Space-saving foldable tiller
- Interchangeable battery packs
- Optional slow / fast button
- Unit Weight: 75kg

M4 - Electric Tug



З000КG
€
4.5КМ/Н

15%

Practical & compact tugger

- Towing capacity of 1000-3000kg on flat surfaces
- Load capacity of 300kg on flat surfaces
- Pintle hitch standard
- Modular ballast system

M5 - Industrial Electric Power Pusher



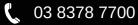
S	4000KG	

5.5KM/H

15%

Flagship, practical & powerful pusher

- Towing capacity of 2000-4000kg on flat surfaces
- Load capacity of 500kg on flat surfaces
- Pintle hitch standard
- Modular ballast system



- www.powered2go.com.au
- ∑ sales@warequip.com.au
- 14-16 Williamson Road, Maribyrnong, VIC Australia 3032



Powered2Go is brought to you by Warequip Solutions Pty Ltd



Tow Solutions for Bin Handling

M6.5 - Industrial Electric Cart Mover



⊷) 6000KG

• 4.5KM/H

15%

Powerful mover for towing and pushing

- Towing capacity of 6000kg on flat surfaces
- Load capacity of 300kg
- Swivel wheel linked to the tiller
- Pintle hitch standard
- Modular ballast system

M12 - Vertical Electric Tug

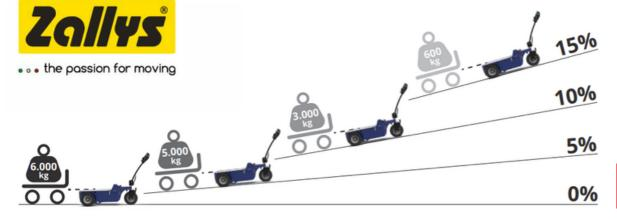


Pedestrian operated mover

- Towing capacity of 1500kg on flat surfaces
- Compact size: 550mm
- Interchangeable battery packs
- Optional remote control driving









SCAN FOR MORE ZALLYS MODELS AVAILABLE

Developing tow solutions since 1976.

- **(** 03 8378 7700
- www.powered2go.com.au
- ─ sales@warequip.com.au
- 14-16 Williamson Road, Maribyrnong, VIC Australia 3032



Powered2Go is brought to you by Warequip Solutions Pty Ltd